
Lead Expectations

For Sweetwater Campus

Lead in our Social Etiquette

- Make eye contact with people when pass them in the hallways
- ≻ Smile
- Use simple greetings
- Respond positively to other who greet or talk to you
- Say please and thank you when appropriate
- > Say excuse me when you need to get someone's attention
- Speak in a pleasant tone of voice




Lead during Arrival and Dismissal

- \succ Enter at your grade level gate
- Walk quietly to your morning area (classroom or playground)
- Keep your hands, feet and other objects to yourself
- > Use positive respectful language



Lead in the Hallway

- > Walk Quietly
- Keep your hands, feet and other objects to yourself
- > Walk in a straight line
- Space in front and behind



Lead entering the Classroom

- Stand quietly and face forward in the hallway
- > Listen to the teacher's message and instructions
- Greet your teacher with a smile and enter quietly
- Begin immediately on "do now" work



Lead in Learning Spaces

- > Use materials appropriately
- > Use your Habits
- > Try your best
- Be prepared to learn

Ţ


Lead in Our Technology



- Carry Chromebook with two hands
- Always be kind to my Chromebook and tap the key softly
- > Keep food and drinks away from my Chromebook
- \succ Only use the apps and websites my teacher tells me to use
- Stop what I'm doing and listen when my teacher is talking and giving directions
- Good digital citizen at all times
- Return the Chromebook to the proper place for charging

Lead in the Restroom

Walk and wait quietly
Honor the privacy of others
Flush, wash, dry, goodbye
Report problems to adult



Lead in the Cafeteria



- > Walk and wait quietly in line
- Make your food choices and scan your ID
- ➢ Sit at assigned table
- Use indoor voices
- Keep your hands, feet and other objects to yourself
- > When finished clean up your area of the table
- Sit quietly and wait to be dismissed by an adult to throw away trash

Lead on the Playground

- Walking until you get to the playground area
- Keep your hands, feet and other objects to yourself
- Think Win-Win and Synergize: include others and take turns
- \succ Only slide down the slides
- \succ Line up when the whistle blows




Lead on the Merry-Go-Round

- \succ Only four students may ride at a time
- > Two students are allowed to push it



When the Merry-Go-Round starts, students are allowed 60 seconds to ride. After that, they must get off and allow the next group of students that are waiting to get on.

Lead on the Swings



- \succ One person at a time on the swing
- Swing properly back and forth
- > Next in line for the swing waits outside the wood chips
- Jumping off swings is not allowed
- Next In line counts 60 full swings out loud

Lead in Our Attire (Grades K-5)

- Clothing must not interfere with learning or safety
- Pajamas and slippers are not allowed, unless it is a spirit day
- Clothing must cover undergarments at all times
- Sneakers are recommended (required on PE days)
- Hats, caps, hoodies and bandannas shall not be worn indoors



Lead in Our Attire (Grades 6-8)

- Clothing must not interfere with learning or safety
- > Pajamas and slippers are not allowed, unless it is a spirit day
- Sneakers are recommended (required on PE days)
- > Pants must fit on the waist and no undergarments should be visible
- > Clothing must cover undergarments at all times
- Clothing such as see-through or fish-net fabrics, spaghetti straps, halter tops, low-cut tops, bare midriff tops that show the belly button when arms are raised above the head, hiphugger pants that are too low and excessively short shorts or skirts are prohibited.
- Hats, caps, hoodies and bandannas shall not be worn indoors

